
Identifying and Feeding Birds: An Essential Guide for Backyard Bird-Lovers

If you're a bird-lover, there's no better way to enjoy your hobby than by attracting birds to your backyard. And one of the best ways to do that is by providing them with food and water.



Identifying And Feeding Birds (PFG/BWD Backyard Bird Guides Book 1)

★★★★★ 4.6 out of 5
Language : English
File size : 138 MB
Text-to-Speech : Enabled
Print length : 256 pages



But before you can feed birds, you need to be able to identify them. That's where this guide comes in. With beautiful photographs and detailed descriptions, this book will help you learn how to identify the most common birds in your area.

Once you can identify birds, you can start to learn about their feeding habits. Different birds have different dietary needs, so it's important to provide them with the right food. This guide will help you choose the best bird food for your backyard, and it will also provide tips on how to attract birds to your feeders.

In addition to providing food and water, there are other things you can do to make your backyard more bird-friendly. This guide will provide tips on creating a bird-friendly habitat, including how to choose the right plants and provide nesting boxes.

Whether you're a beginner bird-watcher or an experienced birder, this guide is a valuable resource. With its beautiful photographs, detailed descriptions, and practical tips, this book will help you enjoy the birds in your backyard for years to come.

Table of Contents

1. Chapter 1: Identifying Birds

2. Chapter 2: Feeding Birds

3. Chapter 3: Creating a Bird-Friendly Habitat

Chapter 1: Identifying Birds

The first step to feeding birds is learning how to identify them. This can be a challenging task, but it's made easier with the help of a field guide. A good field guide will include photographs and descriptions of the most common birds in your area.

When you're trying to identify a bird, there are several things to look for:

- **Size and shape**: How big is the bird? What is its overall shape?
- Coloration: What color is the bird's plumage? Are there any distinctive markings?

Behavior: How does the bird move? What kind of sounds does it make?

Once you've identified a bird, you can start to learn about its feeding habits. Different birds have different dietary needs, so it's important to provide them with the right food.

Chapter 2: Feeding Birds

Now that you know how to identify birds, you can start to learn about their feeding habits. Different birds have different dietary needs, so it's important to provide them with the right food.

The best way to learn about a bird's diet is to observe it in the wild. What kinds of food does it eat? Where does it find its food?

Once you know what a bird eats, you can start to provide it with the right food in your backyard. There are a variety of bird foods available, so you can choose the one that's best for the birds in your area.

In addition to providing food, you can also provide water for birds. Birds need water to drink and bathe. You can provide water in a bird bath or a shallow dish.


Chapter 3: Creating a Bird-Friendly Habitat

In addition to providing food and water, there are other things you can do to make your backyard more bird-friendly. Here are a few tips:

• Choose the right plants: Some plants are more attractive to birds than others. Choose plants that produce berries, seeds, or nectar.

- Provide nesting boxes: Birds need a place to nest and raise their young. You can provide nesting boxes in your backyard to attract birds to your property.
- Create a water feature: Birds need water to drink and bathe. You can create a water feature in your backyard, such as a bird bath or a small pond.

By following these tips, you can create a backyard that is welcoming to birds. You'll be rewarded with beautiful birdsong and the joy of watching these amazing creatures up close.




Identifying And Feeding Birds (PFG/BWD Backyard Bird Guides Book 1)

★★★★★ 4.6 out of 5
Language : English
File size : 138 MB
Text-to-Speech : Enabled
Print length : 256 pages


*





Unlock Your Teaching Dreams with Nystce Mathematics 004 Test Secrets Study Guide

Elevate Your Preparation and Attain Exceptional Results Embark on an enriching journey towards your teaching certification with the indispensable Nystce...



Unlock Your Mtel Music 16 Certification: A Comprehensive Study Guide to Boost Your Success

: Embark on the Path to Musical Mastery Prepare yourself to soar to new heights in the field of music education with our comprehensive Mtel Music 16...