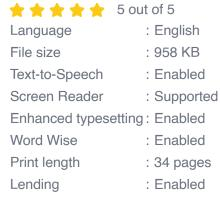
The Ultimate Recruiting Guide for High School Basketball Players

Are you a high school basketball player with dreams of playing in college? If so, then you need to get your hands on this comprehensive guide to the recruiting process.



Next Level: A Recruiting Guide for High School Basketball Players





This guide will provide you with everything you need to know to get recruited by the college of your dreams, including:

- How to create a highlight reel that will get you noticed by college coaches
- How to choose the right college for you
- How to communicate with college coaches
- How to negotiate a scholarship

And much more!

With this guide, you'll have everything you need to take your basketball career to the next level.

Chapter 1: Creating a Highlight Reel

Your highlight reel is one of the most important tools you can have in the recruiting process. It's your chance to showcase your skills and talents to college coaches.

Here are a few tips for creating a great highlight reel:

- Keep it short and sweet. College coaches don't have time to watch hours of footage. Aim for a highlight reel that's between 2 and 5 minutes long.
- Include your best plays. Don't just put together a bunch of random clips. Choose your best plays and edit them together in a way that shows off your skills and abilities.
- Use high-quality video. Your highlight reel should be shot in highdefinition and edited professionally. This will make it more likely that college coaches will take notice.
- Add music. Music can help to create a mood and make your highlight reel more engaging. Choose music that reflects your personality and style of play.

Chapter 2: Choosing the Right College

Choosing the right college is a big decision. You want to find a school that's a good fit for you academically, athletically, and socially.

Here are a few factors to consider when choosing a college:

- Academic reputation. What is the school's academic reputation? Is it a good school for your major?
- Athletic reputation. What is the school's basketball program like? Do they have a good track record of success?
- Location. Where is the school located? Is it in a place where you want to live?
- Size. How big is the school? Do you want to attend a small school or a large school?
- Cost. How much does it cost to attend the school? Can you afford the tuition?

Chapter 3: Communicating with College Coaches

Once you've chosen a few colleges that you're interested in, it's time to start communicating with the coaches.

Here are a few tips for communicating with college coaches:

- Be professional. When you contact a college coach, be sure to be professional and respectful. This means sending a well-written email or letter, and following up with a phone call or text message.
- Be persistent. Don't give up if you don't hear back from a coach right away. Keep following up and eventually they will get back to you.
- Be yourself. When you talk to college coaches, be yourself. Don't try to be someone you're not. Coaches can tell when you're being fake, and they're more likely to be impressed if you're just yourself.

Chapter 4: Negotiating a Scholarship

If you're lucky enough to receive a scholarship offer from a college, it's important to negotiate the best possible deal.

Here are a few tips for negotiating a scholarship:

- Do your research. Before you start negotiating, do your research and find out what other players in your position are getting offered. This will give you a good starting point for your negotiations.
- Be prepared to walk away. Don't be afraid to walk away from a scholarship offer if you're not happy with the terms. There are plenty of other colleges out there that would be happy to have you.
- Get everything in writing. Once you've reached an agreement with a college, be sure to get everything in writing. This will protect you in case there are any disputes later on.

The recruiting process can be long and challenging, but it's also an exciting time. With this guide, you'll have everything you need to take your basketball career to the next level.

So what are you waiting for? Get started today!



Next Level: A Recruiting Guide for High School Basketball Players

★ ★ ★ ★ 5 out of 5

Language : English

File size : 958 KB

Text-to-Speech : Enabled


Screen Reader : Supported

Enhanced typesetting : Enabled

Word Wise : Enabled


Print length : 34 pages Lending : Enabled





Unlock Your Teaching Dreams with Nystce Mathematics 004 Test Secrets Study Guide

Elevate Your Preparation and Attain Exceptional Results Embark on an enriching journey towards your teaching certification with the indispensable Nystce...



Unlock Your Mtel Music 16 Certification: A Comprehensive Study Guide to Boost Your Success

: Embark on the Path to Musical Mastery Prepare yourself to soar to new heights in the field of music education with our comprehensive Mtel Music 16...